



People Finding A Better Way®

Established in 1904. Employing 42,000 people in 31 countries across six continents. Shipping to 13,000 customers, leveraging a global network of technology centers across 9 countries.

Our Vision

Powering Innovation To Move Our World

Our Mission

This mission is embodied in our company theme: People Finding A Better Way. Driving stakeholder value by:

- powering vehicles and machines around the world
- shaping sustainable progress through invention and execution
- making the amazing happen wherever people live, work, and play.

Our Values

- Value Others
- Inspire Innovation

PROBLEM COMPANIES -

- Grow Responsibly
- Win Together

Corporate Business Units

Dana serves the global light vehicle, medium- and heavy-duty vehicle, and off-highway markets through four business units: Light Vehicle Driveline Technologies, Commercial Vehicle Driveline Technologies, Off-Highway Drive and Motion Technologies, Power Technologies, which is the center of excellence for sealing and thermal management technologies that span all customers in our on-highway and off-highway markets.

Light Vehicle Drive Systems

Commercial Vehicle
Drive and Motion Systems



Power Technologies



Where there is a need, Dana finds a better way.

A new era of mobility is upon us.

Emissions regulations and government policies are manifesting at an ever-increasing pace, and visions of vehicles that reduce operating costs while enhancing productivity and safety are accelerating the need for alternative propulsion solutions. For over 20 years, our group of highly focused engineers has been dedicated to research and development of new technology solutions aimed at electrification.

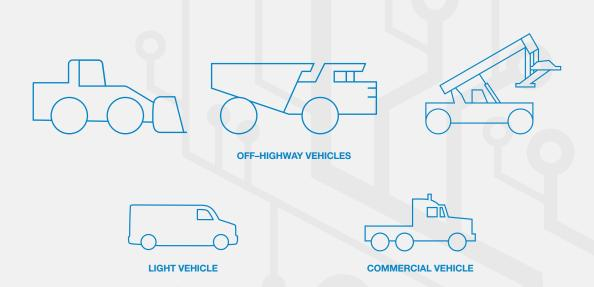
We have built a broad portfolio of award-winning, patented technologies, making us a leader in electrification.

Why should you rely on Dana? Solutions designed, engineered, and manufactured for maximum efficiency.

We approach electrification with a trained eye and an insightful, innovative perspective, utilizing market synergies to provide an advantage in electrifying offerings across multiple applications.

A component is only as good as the system in which it operates. That's why we take a systems-focused approach, seamlessly integrating our components into complete electrified systems.

We have an in-house, multi-disciplinary team of system solutions engineers who provide turnkey software and controls for our entire portfolio of technologies. This in-house knowledge and integration produces solutions that provide enhanced performance, packaging optimization, and reduced system weight. All of which results in savings to your bottom line.





For additional payload or battery capacity



Reduced energy consumption means increased range and cost savings



Improved vehicle integration for optimized packaging space



COOLING SOLUTIONS

Capability to integrate thermal-management solutions with power sources

1



Enhanced Brand Portfolio Off-Highway brands

Drivetrain Systems















Motion Systems











Gears and Shifting Solutions



GRAZIANO



GRAZIANO

Shifting Solutions

Thermal Management





Sealing



VICTOR REINZ®

Sealing Product

Leading the Charge in Vehicle Electrification

Dana is a leading drivetrain and motion systems provider for electrified off-highway applications.

Supported by a legacy of innovation in conventional drivetrains, Dana is at the forefront of integrating mechanical and electrical components for alternative propulsion applications. We embrace evolution to be a step ahead in supporting new applications as they emerge and collaborating with customers as they develop tomorrow's vehicles.

Electrification. **Delivered.**™

Fully integrated e-Drive and e-Motion systems

e-Drive Systems




e-Motion Systems



Electric and Hybrid e-Drive Systems





Off-Highway Segments

Dana leverages our global expertise to engineer the most advanced, customized product solutions for developed and emerging markets. Our drive and motion products serve a wide range of demanding industries, including applications for equipment with wheel and track drives as well as stationary machines.



Mobile



Agriculture

Our products are engineered to support increased crop yields, optimized harvesting operations, lower emissions, improved operator safety and comfort, and reduced total cost of ownership while complying with evolving emissions standards.





Material Handling

Our customized drive and motion systems enhance material-handling vehicle performance, productivity, and power. Spicer® transmissions, axles, and driveshafts are designed to work seamlessly in any vehicle to allow operators to engage, lift, and transport heavy loads with more precision.





Mining

Dana designs complete drive and motion systems to meet increasing industry demands for automation and productivity, coupled with high safety standards. Our solutions are specially engineered to maximize vehicle performance in extremely harsh environments.





Construction and Forestry

Integrated drive and motion systems from Dana enhance construction equipment performance, efficiency, and productivity with a range of solutions for vehicles ranging from 3 to 50 tonnes (4 to 55 tons). Spicer® axles, wheel drives, transmissions, driveshafts, and Brevini® motion products are integrated with the most advanced technologies for improved machine operation on any job site, in any condition.





Industrial



Bulk Materials

Dana has an extensive range of gearboxes with torque ratings of up to 3 million Nm. Our qualified, experienced engineers provide optimum solutions for heavy-duty applications, and our service team delivers support for the entire life cycle after delivery.





Heavy Industry: Steel, Sugar, and Cement

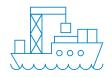
Brevini[™] gearboxes have been used in heavy-duty operations from mines to steel production for more than 50 years. Our portfolio of advanced technologies has been engineered to support increased productivity and reliability, improved operator safety, and reduced total cost of ownership.





Onshore and Offshore Marine

Brevini™ planetary gearboxes have supported the exacting specifications and certifications of winches and cranes in the marine and offshore market for many years. We also offer a wide range of fluid power solutions that deliver safe and reliable solutions for OEM applications.





Environment - Renewable Energy

Brevini[™] gearboxes for yaw and pitch drives are used by many of the major wind turbine OEMs. We provide engineering input offering sustainable and reliable solutions to meet customer requirements, while our service division has extensive experience in optimizing the performance of gearboxes over the long term.





Industrial and Stationary Equipment

Our range of gearboxes and hydraulic products offers reliable solutions for all equipment within the industrial and stationary sectors. Our products enable high productivity and low maintenance costs backed by our aftermarket support and service.





Plastic and Rubber

Brevini™ and PIV™ brand products include single- and twin-screw extruder drives, rack and pinion drives for injection molding machines, planetary gearboxes, and helical and bevel helical gearboxes.



Drive and MotionSolutions

The drivetrain solutions you need, backed by global expertise and support.

Spicer® Axles and Drives

Spicer* axles are engineered to improve performance, tractive effort, and operator comfort in harsh working environments while also supporting on-road mobility through high torque density, high reliability, and robustness.

Our power-dense designs deliver maximum performance in a compact package that improves reliability, durability, stability, and safety.

Dana has a broad range of dedicated solutions matching the different application needs like torque density, specific duty cycle, braking performances, safety standard and robustness.



Spicer® Driveshafts

Built to withstand the roughest terrains and heaviest loads, Spicer driveshafts efficiently and reliably manage input torque to improve productivity, reduce operating costs, and simplify maintenance. They can be customized with a complete set of end fittings, flanges, and service options for any requirement.



Spicer® Transmissions with Electronic Controls

From basic gearboxes to leading-edge powersplit configurations, Dana supplies a wide range of powerful, efficient transmissions and electronic controls that improve fuel efficiency, handling, tractive effort, and operator comfort while reducing noise and ensuring easy maintenance.

Our advanced electronic controls provide multiple smart operating modes that optimize productivity, monitoring and efficiency at every stage of the work cycle.



Graziano™ Custom Gears and Shifting Solutions

Our custom-designed high-precision gears and shafts improve the performance, reliability, and durability of final reduction components. We also support technically challenging and complex vehicle applications by leveraging our engineering expertise to supply customized crown wheel and pinion sets.

We offer a range of heavy-duty synchronizers and other shifting solutions that help vehicle and transmission manufacturers overcome the limited availability of engineering resources while giving vehicle operators better control, shifting performance and improved productivity.

Additionally, we leverage our in-house design, prototype, and validation capabilities to produce custom drive assemblies for highly specialized applications with accelerated development timelines.





Brevini™ Motion Systems

We serve OEMs as a single supplier for the wide variety of components that maximize the productivity and efficiency of vehicle work functions.

Our comprehensive selection of BreviniTM motion products includes slewing drives, winches, and a complete range of field-proven gear solutions such as gear units, gear motors, and gearboxes. Additionally, we provide full array of reliable hydraulic pumps, motors, valves, powerpacks and controls.





e-Drive and e-Motion Solutions

We leverage our complete portfolio of e-Propulsion Systems — e-Axles, e-Drive Units, and e-Hub Drives — as well as e-Powertrains, e-Motion Systems, and electrodynamic modules to enable vehicles to meet the highest standards for efficiency, reliability, and performance.

We can help OEMs adapt current ICE-driven applications with effective, low-risk, quick-to-market drive solutions today as we plan for future vehicle configurations with fully integrated systems that deliver superior productivity while reducing manufacturing complexity and total cost of ownership.

System Solutions

Vehicle intelligence, autonomous driving systems, Al, electrodynamics, telematics, cybersecurity, and other digital innovations are enabling quantum leaps in vehicle performance and efficiency.

Dana's multi-disciplinary team of system solutions engineers provides turnkey solutions for electric vehicle integration by collaborating with customers. Our holistic approach helps OEMs seamlessly integrate transformative digital technologies with Dana's proven drive and motion systems for the next generation of vehicles.



Drive Systems

Spicer® Axles

Agriculture



Tractors



Spicer® Independent Front Suspension Axle

Range			
970	980	990	



Spicer® Standard Suspension Axle

Range				
730	740	750	770	



Spicer® Portal Axle

Range			
P71	P72	P73	



Spicer® Modular Axle

Range						
M20	M30	M40	M50	M60	770	

Combines and Harvesters



Axle

Range	
N07	N09



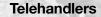
Spicer® Rear Standard Suspension Axle

Range				
730	740	750		



Spicer® Rear Adjustable Axle

١	Range
	733





Spicer® Planetary Steering Axle

Range				
211	212	223	213	214

Material Handling



Small Forklifts & AGVs



Spicer® Planetary Steering Axle



Rough Terrain Cranes



Spicer® Planetary Steering Axles

Range
246

Container Handlers



Spicer® Planetary Non-Steering Axle

Range	
145	147



Spicer® Planetary Non-Steering Axle

Range			
111	112	123	113

Forklift Trucks



Spicer® Planetary Non-Steering Axle

Range					
137	138	139	144		



Spicer® Planetary Steering Axle

Range					
211	212	213	223	214	246

Mining



Underground Mining Loaders



Spicer® Planetary Non-Steering Axle

Range

182

		400	3
17.00	40.000	200	
-	200		Y
ATTACK.	ALC: N	1	
100			
The same			

Mining Trucks

Spicer® Planetary Non-Steering Axle

183

17D

20D 53R

Range

182





Spicer® Planetary Non-Steering Axle



Spicer® Planetary Steering Axle

P	Range							Rang	е		
1 N. S. C.	111	112	113	114	115	116	123	125	126	213	223

Construction

183 17D

20D

53R

Large Wheel Loaders



Spicer® Planetary Non-Steering Axle

Range			
115	116	125	126

& Forestry

Compact Wheel Loaders



Spicer® Planetary Non-Steering Axle

Range					
109	111	112	123	113	114

Wheeled Excavators



Spicer® Planetary Steering Axle

Range						
162	262	163	263			



Range			
111	211	112	212

Non-Steering Axle

Range			
111	211	112	212

Telehandlers



Spicer® Planetary Steering Axle

Rang	je			
211	212	223	213	214

Single Drum Rollers



Spicer® Planetary Non-Steering Axle

Range		
192	193	194

Motor Graders



Spicer® Bogie Axle

Range					
GA10	GA14	GA17	GA15	GA20	FG65

Forestry Applications



Spicer® Rear Axle

Range					
113	114	115	116	125	126

Drive Systems

Spicer® Wheel and Track Drives

Agriculture



Sprayers



Spicer Torque-Hub™ CT Series



Spicer Torque-Hub™ C0 Series

Range					
CT11	C016(*)	C021	C024	C030(*)	C036

(*) = under development

Windrowers



Spicer Torque-Hub™ C0 Series





Spicer Torque-Hub™ HW5 Series

Material Handling



Rubber-Tire Gantry Cranes



Spicer Torque-Hub™ RCT Series

Range		
RCT9083	RCT9103	RCT9133



Spicer Torque-Hub™ PHC and TH Series

Range	
PHC3850	TH510

Crawler Cranes



Spicer Torque-Hub™ CTU Series

Range	
CTU3500.1	CTU3700.1



Spicer Torque-Hub™ RCT Series

Range		
RCT9083	RCT9103	RCT9133

Mining

Drill Rigs / Mobile Crushers and Screeners



Spicer Torque-Hub™ CTU Series



Spicer Torque-Hub™ RCT Series

Range				
CTU3150.1	CTU3200.1	CTU3300.1	CTU3500.1	CTU3700.1
Range				
RCT9083	RCT9103	RCT9133		

Construction & Forestry



Compact Track Loaders



Spicer Torque-Hub™ CT Series

Range			
CT05	CT07	CT11	CT17

Forestry Applications



Spicer Torque-Hub™ RCT Series

Range		
RCT9083	RCT9103	RCT9133

MEWPs



Spicer Torque-Hub™ H Series Hydraulic

Rang	е					
4H	7H	8H	11H	13H	18H	



Spicer Torque-Hub™ eS-AW Series Electric

Range				
eSAW04	eSAW07	eSAW11	eSAW13	eSAW17



Spicer Electrified™ e-Drive Drop Box, Spindle and Hub Output

Range				
eS04D	eS05D	eS08D	eS10S	eS10H

Road Equipment



Spicer Torque-Hub™ **RCT Series**

Range RCT7102



S	nicer	Torai	ie-Hul	↑ ™
			ic i iui	,
C	TUS	eries		

Range				
CTU3150.1	CTU3200.1	CTU3300.1	CTU3500.1	CTU3700.1

Track Undercarriages



CTU Series

Spicer Torque-Hub™ Spicer Torque-Hub™ **RCT Series**

1	Range		
	RCT9083	RCT9103	RCT9133

Drive Systems

Spicer® Transmissions

Agriculture



Telehandlers



Powersplit Transmission

Range HVT1



Powershift Transmission

Range		
PS09	PSR09	T/VDT12000

Sprayers



Powersplit Transmission

Range HVT2

Construction & Forestry



Wheel Loaders



Hydrostatic Transmission

Range				
312	315	318	319	



Hydrostatic Double Speed

Range		
358	367	



Powershift Transmission

Range	
TE32	TE50



Powershift Transmission

Range		
TE18	TZL16	TZL18



Powersplit Transmission

Range HVT2

Mobile Elevated Work Platforms



Hydrostatic Transmission

Range 301





Powershift Transmission

Range T/VDT12000



Powersplit Transmission

Range HVT1

Range

358

367

Wheeled Excavators



Hydrostatic Transmission

Range 318



Hydrostatic Transmission

Range 319

Range

342

343



Hydrostatic Two-Speed Transmission

Range		
358	367	368

Forestry Equipments



HVT2

Range

Powersplit Hydrostatic Transmission Two-Speed Transmission



Hydrostatic Transmission

Motor Graders



Range TMG14

Powershift Transmission

Material Handling



Forklifts



Powershift Transmission

Range

T/TE08



Transmission

-	
Powe	rshift

TE08	TE10	T/TE14	TE17	TE30

Container Handlers



Powersplit Transmission Transmission

Range

HVT2



Powershift

Range		
T/TE14	TE17	TE30

Rough-Terrain Cranes



Powershift Transmission



Powershift Transmission

Range		
T20000	24000	

Range T/TE14

Mining

Underground Mining Loaders and Trucks



Powershift Transmission

Range

T20000



Powershift Transmission

C8000 + 8000



Powershift Transmission



Powershift Transmission

Range		
T/TE14	TE32	TE50

Utility Vehicles



Powershift Transmission



Powershift Transmission

Range		
T12000	T20000	24000

Range T/TE14

Underground Mining Drill Rigs

36000



Powershift Transmission

Range	
T20000	24000

Range T/TE14

Mining Electrified



Powershift Electrified Transmission



Long Drop Powershift Transmission

Range	
eRTE14	eRTE32



e-Powershift Transmission

Range
eSP502

Drive Systems

Graziano™ Custom Gears and Shifting Solutions

Synchronizers



Graziano[™] Synchronizer DC 95/100



Graziano™ Synchronizer SC 184



Graziano™ Synchronizer TC 102/110/118



Graziano[™] Synchronizer

Gears and Shafts



Graziano[™] Gears



Graziano™ Shaft

Ring Gears



Graziano™ Ring Gears

Powershift Clutches



Graziano[™] Powershift Clutches



Graziano™ Powershift Units

Bevel Sets



Graziano™ Crown Wheel and Pinion



Graziano™ Bevel Gear

Custom Gears



Fairfield® Custom Gears

Drive Systems

Spicer® Driveshafts





Spicer® SPL55



Spicer® Wing™ Series



Spicer® Centered Double Cardan

Combine Harvesters



Spicer® Double Universal Joint 93B35 Wing[™] Series 7C



Spicer®

Reach Stackers



Spicer® Wing™ Series

Spicer® Wing[™] Series 7C

AGVs




Spicer® Wing™ Series

Forklifts



Spicer® Wing™ Series

Telehandlers



Spicer® Double Universal Joint 82B30

Spicer® 10-Series 1410

Motor Graders



Spicer® Wing™ Series

Compact Wheel Loaders



Spicer® Centered Double Cardan 2015-CDC

Spicer® SPL55

Large Wheel Loaders



Spicer® Wing™ Series Spicer 15C



Compact Plus™ 2045+

Wheeled Excavators



Spicer® 10-Series 1410

Forestry Applications



Spicer® Wing™ Series 7C with Bearing Support



Spicer® Wing™ Series

Underground Mining Loaders



Spicer® Wing™ Series

Drill Rigs



Spicer® Wing™ Series

Mining Trucks



Spicer® Wing™ Series 14C

Motion Systems

With global expertise in the design and manufacturing of high-efficiency technologies for industrial and stationary equipment applications, Motion Systems fully integrates into Dana offer Brevini™ gearboxes, winches and hydraulic solutions, PIV™ extruders drives, GWB™ industrial driveshafts, Fairfield® custom gears. Supported applications include on- and offshore equipment, green technologies, mining, heavy industries, and earthmoving.

Brevini[™] **Planetary Gearboxes**



S-Range

Range	Nominal Torque [Nm]
S300-S20000	34,000-2,170,000



Industrial Slewing Drives

Range	Nominal Torque [Nm]
RPR030-RPR2050	5,000-24,000
SI S300-SI S850	34 000-200 000



Industrial and E-Range Planetary Gearboxes

	Range	Nominal Torque [Nm]
	E10-E260	1,300-25,000
ſ	EM1010-EM1320	1,000-24,000

Brevini[™] Helical and Bevel Helical Gearboxes



Brevini EvoMax™ Gearbox

Range	Nominal Torque [Nm]
E2H-E3H- E4H-E3B- E4B-E3C-	10,000-290,000



Posired[™] 2

lm]	Range	Nominal Torque [Nm]
	PC-PD-PE-PLC-PLD 60 - 91	340,000-1,100,000
	PB / PLB 16 - 45	5,700-113,000



Posired™N

Range	Nominal Torque [Nm]
ND-NE 18 - 56	8,200-286,000



Posired[™]TS

Range	Nominal Torque [Nm]
TS18 - TS63	8,200-400,000



Posired[™]D

Range	Nominal Torque [Nm]
ILC14 - ILC25	3,100-22,800

Brevini[™] Gearboxes



Gearboxes

Range	Power [Kw]
ML32 - 52	10-100
B580 - 602	30-55
RD33 -52	6-12

Brevini[™] Plano Helical Gearboxes

Nominal Torque [Nm]

90,000-2,170,000





SL2PLB85016 SL2PLB200031

Range



Posiplan



Range	Nominal Torque [Nm]
PH, BPH 13-28	3,900-35,000

Brevini[™] Gearmotors



Gearmotors

Range		Nominal Torque [Nm]	
	M, N, K, D 00-97	50-18,000	

Brevini[™] Winches



Hoisting Winches

Range	Max Line Pull at First Layer [kg]
DW 050-090	500-900
BWE 015-160	1,500-16,000



Recovery Winches

Range	Max Line Pull at First Layer [kg]	
BWT 10 000-30 000	10 000-30 000	



Winch Drives

Range	Max Output Torque [Nm]
PWD 2100-31100	10,000-110,000
SLW 300-850	85,000-190,000
SMW 1200-3500	300,000-850,000
RCW 908-913	80,000-130,000

GWB[®] Industrial Driveshaft





Driveshafts for Industrial Applications

Range	Torque Range Tcs [Nm]	Flange Diameter [mm]
687/688-598	35 up to 21,500	00-225 / 600-1,300
687-688	2,400-35,000	100-225
587	43,000-57,000	225-285
390/392/ 393/492	60,000-1,170,000	225-550
498/598	210,000-15,000,000	600-1,200

Keep Driveshaft - Special Design super short coupling, tunnel shaft, high speed design, carbon fiber tube electrical insulation, remote lubrication, automatic lubrication, condition monitoring

Brevini[™] Pump Drives



Range	Nominal Power [Kw]
BZ265	110-130
BZ290	170-190
BZ340	220-240
BZ470	380-480

PIV[™] Extruder Drives



Posirex

Range	Nominal Torque [Nm]
XC-XD-XE 16 - 80	5,100-720,000



Positwin



Special Gearboxes for Plastic & Rubber

Range	Centre Distance	Torque / Shaft [Nm]
15B2N 146B2N	15-146	40-35,000

Motion Systems

Brevini[™] Pumps



Axial Piston Pumps, Variable Displacement, Closed Loop

Range	Displacement [cc/rev]	Max Pressure [bar]
MD10V	14-64	250
HD1	55	450
S6CV	75-128	400



Axial Piston Pumps, Variable Displacement, Open Loop

Range	Displacement [cc/rev]	Max Pressure [bar]
S5AV	32-93.8	350
H1V	54.8-225.1	350
H1V	54.8-225.1	350



Axial Piston Pumps, Fixed Displacement, Open Loop

Range	Displacement [cc/rev]	Max Pressure [bar]
H1C	6.1-225.1	350
SH11C	10.3-178.1	430



Gear Pumps, Fixed displacement, Open Loop

Range	Displacement [cc/rev]	Max Pressure [bar]
OT series 1 - 2 -3	0.73 – 90	270
Hercules gr 2	4.1 – 30	270
Silent plus gr 2	4.1 – 30	250





Pre-Compensated Directional Control Valves

Range	Inlet Flow [I/min]:	Max Pressure [bar]
HPV 41- 77-310	160-250-600 ^(*)	370-370-370





Bankable Valves

Range	Max Flow [l/min]	Туре
CDC3 - CD3M - CD3 - CDH3 - CD5	80	ON/OFF
CX3 - CXQ3 - CXDH3 - CFS3	55	Proportional



CETOP Valves

Range	Inlet Flow	Max Pressure [bar]
Size 2 (NG4) – Size 8 (NG25)	up to 600 [I/min]	up to 400 bar

Brevini[™] **Motors**



Axial Piston Motors, Variable Displacement, Bent Axis

Range	Displacement [cc/rev]	Max Pressure [bar]
SH7V/VR	61-216	430
SH9V	62-216	430



Axial Piston Motors, Variable Displacement, Swashplate

Range	Displacement [cc/rev]	Max Pressure [bar]
B5VR	25-45	400



Axial Piston Motors, Fixed Displacement, Bent Axis

Range	Displacement [cc/rev]	Max Pressure [bar]
H1C	6.1-225.1	350
SH11C/CR	10.3-178.1	430



Orbital Motors, Gerotor and Roller

Range	Displacement [cc/rev]	Max Pressure [bar]
BGM, BG	13-400	225 / 165
AR, BR, BRZV	50-400	175
HR, HT	80-500	210



Gear Motors, Fixed Displacement

Range	Displacement [cc/rev]	Max Pressure [bar]
OT groups 1 - 2 - 3	0.73 – 90	260
Hercules gr 2	4.1 – 30	270

Brevini[™] Power Units



Mini Powerpacks

Range	Туре
MC	With 4 cavities for single and double acting circuits
FP	With flexible design thanks to multiple valve seats. Several circuits layout available
DTR	Custom Mini Powerpacks for telescopic dock levellers
MK	Custom Mini Powerpack for hanged/swing lip dock levellers



Motorpumps

Range	lype
EP	With Ø115 motors and gr. 1 gear pumps
MP	With Ø80 motors and gr. 0.5 gear pumps



Micro Powerpacks

Range	Туре
MR	Micro Powerpack for space demanding applications, 3 cavities for single and double acting circuits
MW	Micro Powerpacks for double acting circuits with reversible pump

Fairfield Custom Drives



Jacking System Drives



Tram System Drives



Transfer Case



Custom Drive Components

Range	Max Jacking Torque [Nm]
S60A-S2000	82,000-2,260,00

Electrification Capabilities

Dana's comprehensive portfolio of drive and motion technologies helps OEMs efficiently transition toward electrification.

Our multi-disciplinary team of engineers develops turnkey solutions ranging from plug-and-play components to fully integrated systems.

Electrification. **Delivered.**™



e-Drive









High Efficiency Transmission High Efficiency Transmission

e-Powershift Transmission

e-Powershift Transmission









e-Axle Compact

e-Axle Heavy

e-Hub Drive Compact

e-Hub Drive Heavy

e-Motion





EHPS System e-Slew Drive



e-Hydraulic Powerpack

EV Components



Low-Voltage Motors



Low-Voltage Inverters



On-engine Generators



High-Voltage Traction Systems



High-Voltage Motors



High-Voltage Inverters



e-Software

Electronics and Mechatronics

Electronic Control Units



Force Sensors



Position Sensors



Inclinometer



Angle Transducer





System Solutions Dana is a world-class collaborator with OEMs in delivering innovative, best-in-class engineering solutions. With resources located near our customers, we can leverage our core competencies in systems development to produce ground-breaking technologies that boost business performance.

Our systems approach is combined with our industry-leading portfolio of advanced technologies to help OEMs maximize the value of their offerings and find a better way forward.

System Thinking

We adopt a holistic perspective to systems that fortifies our offerings

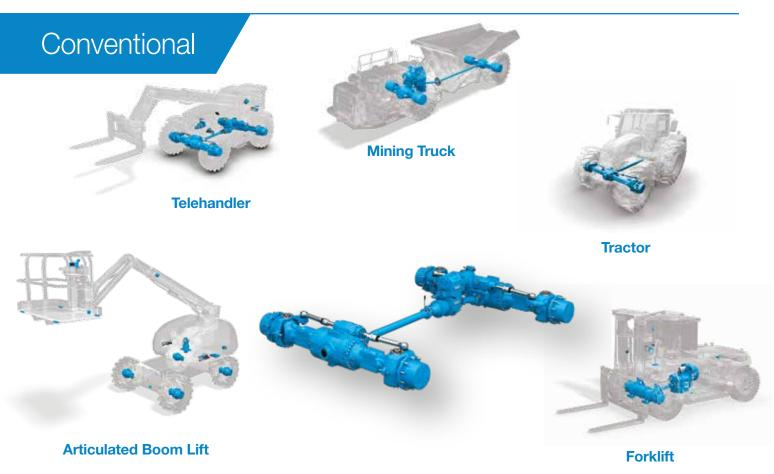
System Contents


We develop
systems
by using our
deep portfolio
of innovations
to address our
customers'
needs

Knowledge sharing

Our culture
of continuous
improvement
enables our
systems
engineering
teams to share
best practices
across markets
and geographies

Think Why, Think Wider, Think Systems





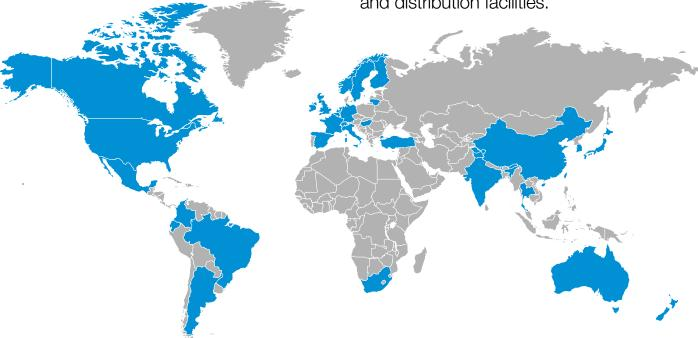
Global Strength

One of the ways we create value is by **positioning** our technical and manufacturing resources where customers need us globally.

Today, that's **31 countries** on **six continents**.

To help customers achieve success, top-tier suppliers must have a global perspective that can be adapted to meet local requirements and end-user expectations.

Dana's worldwide leadership is the key to serving clients around the world. We bring our global expertise to the local level with technologies customized to individual requirements through a network of strategically placed technology centers, manufacturing locations, service and assembly centers and distribution facilities.



Our strength is being over six continents thanks to our global logistic network.

Aftermarket Services

Our global expertise is delivered to customers at a local level through a constantly growing and improving aftermarket network.

Strategically placed service centers provide solutions tailored to individual specifications by an experienced on-the-ground support team. We meet customer needs in every region, on every platform.



Genuine parts

Dana service parts are manufactured by Dana to the same high standards as original equipment (OE), because they are OE genuine parts.

When a part is replaced a complete interchangeability with existing parts provides total product compatibility, with no change in part numbers.

A non-original component can lead to significant vehicle costs down the road. We protect your vehicle durability and performance.

Dana Distribution Centers

Dana's global network of distribution centers, located in Europe, Americas, Asia and Australia, offer efficient service points supporting regional customer service, inventory, logistics and packaging operations.

Danaaftermarket.com

E-Commerce Platform

A technology enabled e-commerce platform that brings Dana's global off highway network of distribution centers, products, services and premium brands to your device 24/7 to make better decisions, speed up your operations and ease doing business with Dana.

Using Danaaftermarket.com you can quickly:

- Search for part level detail
- View global availability in real time
- Place orders from your phone, desktop or tablet
- Access educational brochures, videos and training
- Order management documentation communicated in real time
- API developer portal enables cross platform integration and real time data exchange

Spicer® Drivetrain catalog

The new online Spicer® product catalog features the extensive off-highway axles and driveshaft portfolio.

Quickly and conveniently locate products by model type or part number through the search functionality and access to usage descriptions and technical details to select optimal products for every aftermarket need. The product database is always updated as new technologies become available.

Market-Driven Innovation

Off-Highway Performance Expectations

Safety

Productivity

Maneuverability

Durability

Serviceability

Total Cost of Ownership

About Dana Incorporated

Dana is a leader in the design and manufacture of highly efficient propulsion and energy-management solutions that power vehicles and machines in all mobility markets across the globe.

The company is shaping sustainable progress through its conventional and clean-energy solutions that support nearly every vehicle manufacturer with drive and motion systems, electrodynamic technologies, including software and controls and thermal, sealing, and digital solutions.

About Dana Off-Highway Drive and Motion Systems

Dana delivers fully optimized solutions to customers in the construction, agriculture, material handling, mining, forestry, and industrial markets.



Dana.com/oh Dana-industrial.com/contact-us

Application Policy

Capacity ratings, features, and specifications vary depending upon the model and type of service. Application approvals must be obtained from Dana; contact your representative for application approval. We reserve the right to change or modify our product specifications, configurations, or dimensions at any time without notice.

